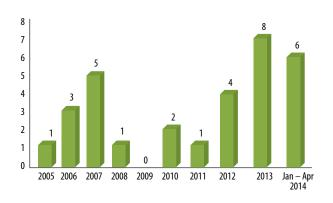
Nontraded REIT Industry Review: Fourth Quarter 2013

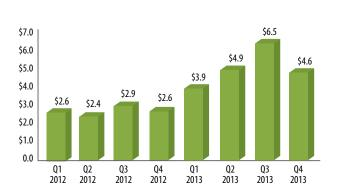


Overall Industry Summary

Full-Cycle Events Since 2005

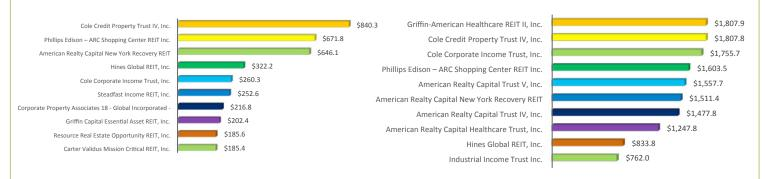


Total Investor Proceeds Raised Per Quarter (in \$ Billions)



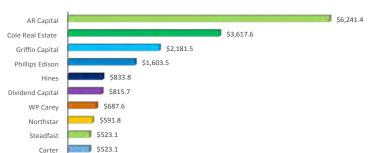
Top-10 REITs Ranked by Investor Proceeds Raised Fourth Quarter of 2013 (in \$ Millions)

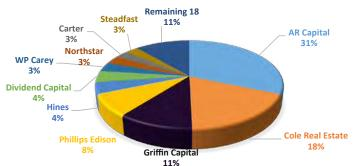
Top-10 REITs Ranked by Investor Proceeds Raised Year-to-Date as of December 2013 (in \$ Millions)



Top-10 Sponsors Ranked by Investor Proceeds Raised Year-to-Date as of December 2013 (in \$ Millions)

Top-10 Sponsors Ranked by Investor Proceeds Raised Year-to-Date as of December 2013 (in \$ Millions)

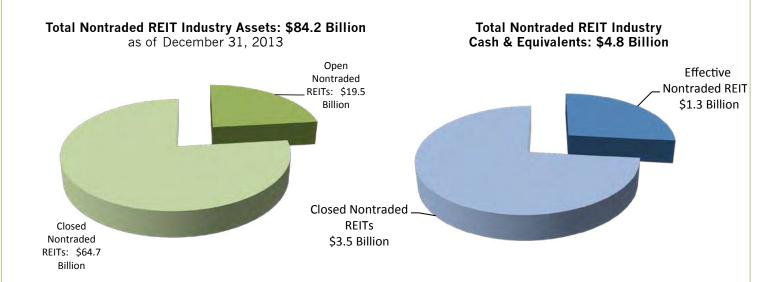




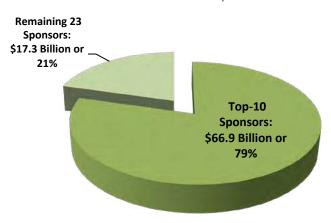
Nontraded REIT Industry Review: Fourth Quarter 2013



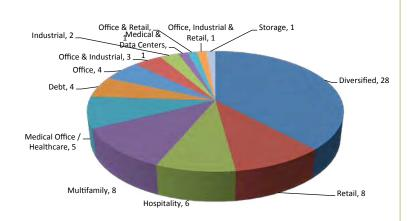
Overall Industry Summary



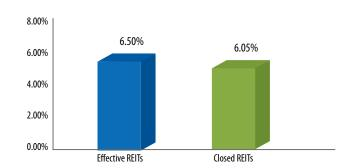
Top-10 Nontraded REIT Sponsor Market Share as of December 31, 2013



Breakdown of Nontraded REIT Asset Types



Effective vs. Closed Nontraded REITs: Median Distribution Yield Comparison 4Q 2013



New Product Introductions Since 2005

